

Quick Start Guide

SUN-31 kit PS/2 to USB Adapter



Feature

- Convert PS/2 keyboard and mouse to the USB Interface
- Convert PS2 KVM switches to USB KVM switches (refer to table "Windows PS/2 Keyboard and SUN-Micro / MAC Function Key Mapping")
- Supports standard PS/2 mouse and Microsoft IntelliMouse
- Easy to Install
- Bus power, no external power required
- Complies to USB 1.0 and 1.1 specification
- Support UHCI (Universal Host Controller Interface) and OHCI (Open Host Controller Interface) USB interface

Specifications

| Connector | 1 x USB Type A Connector | | |
|-----------------------|---|--|--|
| | 1 x Keyboard (purple) and 1 x Mouse (green) | | |
| Cable Length | USB end 10 cm (3.9 inch) | | |
| Cable Length | PS/2 end 10 cm (3.9 inch) | | |
| | Windows 98, 98SE, ME, 2000, XP, Vista | | |
| Platform | SUN-Micro | | |
| | Netware, Unix, Linux, MAC OS 8 or greater | | |
| Transfer Rate | 1.5Mbps | | |
| Power | Bus Power (via the USB cable) | | |
| Operation Temperature | 5 ~ 40 °C | | |
| Storage Temperature | -20 ~ 60 °C | | |
| Humidity | 0~80% RH, Non-Condensing | | |
| Dimension (W x D x H) | 22 x 12 x 35 mm | | |
| Weight | 100 g | | |
| Enclosure | Plastic | | |
| Safety | FCC & CE certified | | |
| Environmental | RoHS2 compliant | | |

Hardware Installation

Before installation, please make sure all of peripherals and computer have been turned off.

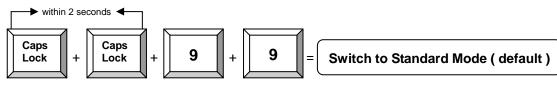
- 1. Connect a PS/2 mouse to the green connector.
- 2. Connect a PS/2 keyboard to the purple connector.
- 3. Plug the USB Type A connector into your computer's USB port.



4. For Windows ME / 2000 / XP / Vista and Mac OS, drivers will install automatically. For Windows 98 / 98SE continue, please insert the CD-ROM of operation system to install the USB driver.

Hotkey

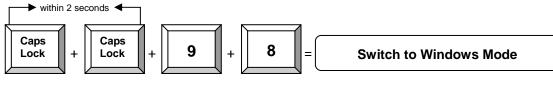
Standard Mode



For

- 109-key keyboard support
- 3-key mouse and wheel function support

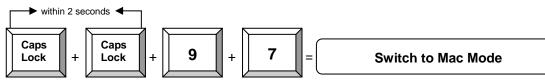
Windows Mode



For

- 109-key keyboard support
- Window Power off / Sleep / Wake up function
- Window XP multi-media keyboard function
- 5-key mouse, wheel function, and the 4th & 5th key of Window XP mouse

Mac Mode

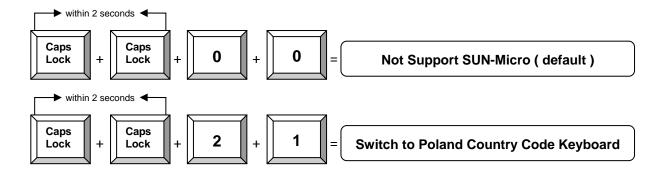


For

- 109-key keyboard support
- Volume control / Mute and power-off of G4
- 3-key mouse

Country Code for SUN-Micro Keyboard

This PS/2 to USB adapter supports more than 30 country codes. You can use the hotkey to switch the country code for SUN-Micro keyboard. Here are the examples.



| Code | Country | Code | Country | Code | Country |
|------|----------------------|------|---------------------|--------|----------------|
| 00 | Not support | 12 | Hungary | 24 | Slovakia |
| 01 | Arabic | 13 | International (ISO) | 25 | Spanish |
| 02 | Belgian | 14 | Italian | 26 | Swedish |
| 03 | Canadian - Bilingual | 15 | Japan (Katakana) | 27 | Swiss / French |
| 04 | Canadian - French | 16 | Korean | 28 | Swiss / German |
| 05 | Czech Republic | 17 | Latin American | 29 | Switzerland |
| 06 | Danish | 18 | Netherlands / Dutch | 30 | Taiwan |
| 07 | Finnish | 19 | Norwegian | 31 | Turkish |
| 08 | French | 20 | Persian (Farsi) | 32 | UK |
| 09 | German | 21 | Poland | 33 | US |
| 10 | Greek | 22 | Portuguese | 34 | Yugoslavia |
| 11 | Hebrew | 23 | Russia | 35-255 | Reserved |

Windows PS/2 Keyboard and SUN-Micro / MAC Function Key Mapping

| SUN-Micro Keyboard | Windows PS/2 Keyboard | MAC OS Keyboard |
|--------------------|-----------------------------------|-----------------|
| Stop | Caps Lock & L_Alt | |
| Props | Caps Lock & L_Ctrl | |
| Compose | Caps Lock & L_Shift (Application) | |
| Front | Caps Lock & F1 | |
| Open | Caps Lock & F2 | |
| Find | Caps Lock & F3 | |
| Again | Caps Lock & F4 | |
| Undo | Caps Lock & F5 | |
| Сору | Caps Lock & F6 | |
| Paste | Caps Lock & F7 | |
| Cut | Caps Lock & F8 | |
| Help | Caps Lock & F11 | |
| Power C | Caps Lock & F12 | Power 🕛 |
| Mute | Caps Lock & 1 | |
| Volume down 🛛 🕁 🚽 | Caps Lock & 2 | |
| Volume up 🛛 🕕 🕂 📢 | Caps Lock & 3 | |
| Sun OS 🛛 🍪 | Windows Key 🛛 📲 | Мас Кеу 🏾 🎇 |
| | Alt | Option |
| | PrtSc (Print Screen) | F13 |
| | ScrLk (Scroll Lock) | F14 |
| | Pause / Break | F15 |

Troubleshooting

- 1. I can't find the driver for SUN-31 kit
 - The SUN-31 kit does not require a driver; it uses generic USB drivers provided by your O.S.
- 2. There is an error message "Keyboard or Mouse not found" on the screen.
 - Attach a mouse to the PS/2 mouse port before you turn on the computer.
 - Make sure all connectors are well seated.
 - Make sure your PS/2 mouse is connected to the green connector.
 - Make sure your PS/2 keyboard is connected to the purple connector.
- 3. My computer can't work properly.
 - Try to re-configure set your PC BIOS to enable USB function. For more information of BIOS settings, please refer to your computer's User Manual.
 - Right-click My Computer, click Properties → Hardware tab → Device Manager. Check the device manager and verify that no exclamation points are shown. To view the device manager.

The company reserves the right to modify product specifications without prior notice and assumes no responsibility for any error which may appear in this publication.

All brand names, logo and registered trademarks are properties of their respective owners. Copyright 2016 Austin Hughes Electronics Ltd. All rights reserved.