

## 1U 17" Ultra Short Depth 4K LED-backlit LCD Console Drawer



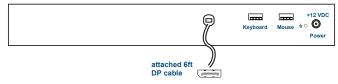


#### **Benefits**

- ► 1U 17" 4K LED-backlit LCD console drawer
- ▶ 3840 x 2160@60Hz native resolution / 16.7M colors (8-bit)
- ▶ 2560 x 1440@60Hz QHD resolution support
- ▶ 1920 x 1080 & 1920 x 1200 resolution support
- Display port 1.2 video input / USB KB/MS
- Ideal for open rack / short depth rack
- ▶ 104-key USB keyboard with either touchpad or trackball
- Built-in dual stereo speakers
- One Man installation design
- ► Enhanced aesthetics with new molded front panel and 2-point lock
- 2-year standard warranty ( upgradable up to 5 years )
- ► TAA Compliant

#### **Options**

- HDMI 2.0 with 2 x USB KB/MS cable ( HDMI )
- 3G / HD / SD-SDI Broadcast-grade input (SDI)
- DC power: 12V / 24V / 48V / 125V / 250V
- SUN Micro keyboard option
- Touchscreen : Projected Capacitive 10-pt / Resistive 1-pt



Video Op	tion	
Digital	HDMI	HDMI 2.0 / HDCP 2.2

Power			
Input	Auto-sensing 100 to 2	Auto-sensing 100 to 240VAC, 50 / 60Hz	
Consumption	Screen on	Max. 35W / Max. 52W	
(console / KVM)	Power saving mode	Max. 2W / Max. 18W	
	Power button off	Max. 1W / Nil	

Environment	
Operating temp.	0 to 55°C degree
Storage temp.	-20 to 60°C degree
Operating humidity	10~90%, non-condensing
Storage humidity	5 ~90%, non-condensing
Operating altitude	16,000 ft
Non-operating altitude	40,000 ft
Shock	10G acceleration ( 11ms duration )
Vibration	10~300Hz 0.5G RMS random vibration

# Compliance EMC FCC & CE Safety CE / LVD & UKCA Environment REACH & ROHS3 / WEEE

#### **Product Specifications**

Console Port		
Video input	Display port 1.2	
attached 6ft DP cable		
KB/MS	USB type A	
bundled 6ft USB cable x 2		

LED-backlit LCD Panel		
Panel size ( diagonal )	17.3"	
Native resolution	3840 x 2160@60Hz	
Brightness ( cd/m² )	400	
Contrast ratio ( typ )	1000 : 1	
Colors	16.7 M, 8-bit	
Viewing angle ( L/R/U/D )	89/89/89	
Response time ( ms )	16	
Dot pitch ( mm )	0.0995	
Display area ( mm )	382.12H x 214.94V	
Surface treatment	Anti-glare	
Surface hardness	3H	
Backlight type	LED	
MTBF ( hrs )	15 000	

		·
Physical		
Product (WxDxH)	Single console	442 x 400 x 44 mm 17.4 x 15.7 x 1.73 inch
	Console w/ KVM	442 x 490 x 44 mm 17.4 x 19.29 x 1.73 inch
Packing (WxDxH)	Single console	590 x 617 x 120 mm 23.2 x 24.3 x 4.7 inch
	Console w/ KVM	590 x 808 x 140 mm 23.2 x 31.8 x 5.5 inch
Net weight	Single console	8.7 kg / 19.1 lb
	Console w/ KVM	9.5 kg / 20.9 lb
Gross weight	Single console	13.7 kg / 30.2 lb
	Console w/ KVM	16.1 kg / 35.4 lb

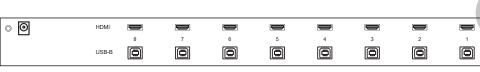
\* All dimensions stated are subject to change if options are selected / integrated to base model part codes

Mounting Distance	
Single console drawer	410 ~ 640 mm
	16.1 ~ 25.2 inch
Console w/ KVM drawer	410 ~ 800 mm
	16.1 ~ 31.5 inch

Design. Manufacturing. Global Services


### K1417 models w/ KVM

HDMI KVM	IP	Remote	8-port
	0	0	K1417 - 801K






\*\* Resolution related to LED-backlit LCD specification



#### **Standard Keyboard**











#### **Keyboard Options**

\* US layout only



Se S keyboard with touchpad



Sb S keyboard with trackball